### 4x2

4x3m=12m joists 22x2,5m=55m rafters Total 67m.

### 6x2

1 off 5.65m ridge

#### 6x1

4off 2.5m barge boards=10m 2off 5.65m guttering= 11.3m Total 21.3m

### Cladding

75 sq metres shiplap

## <u>3x2</u>

22 off 1.645m=36.19m 2 off 5.45m sole plates 10.9m 2 off 5.65m eave plates 11.3m 37.5m general studwork Total: 95.89m

# Battening 1x0.5

22 x 5.65m Total 125m

### **Pantiles**

27.25 sq metres of tiles at 16 per sq metre Total 436 tiles (450)

### **Ballast**

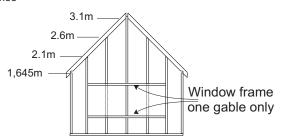
1 tonne bag

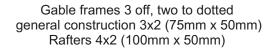
### Sharp sand

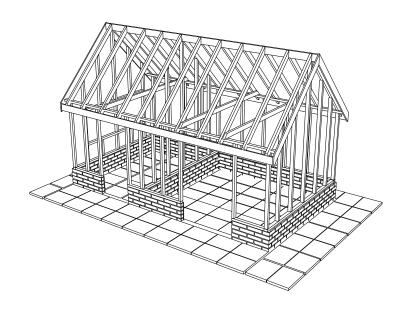
2 tonne bags

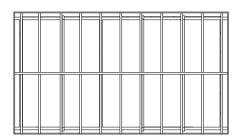
### **Bricks**

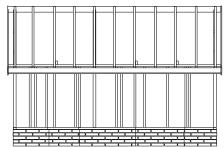
800 off Ibstock 'Ivanhoe'

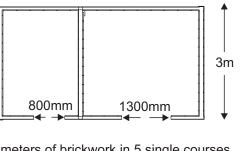






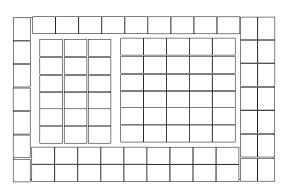






179 meters of brickwork in 5 single courses, tie bonded throughout = 800 bricks (Ibstock ivanhoe burnt)

5.45m—





96 paving slabs 600mm x 450mm

Garden Shed Scale 1:100